



# **A Complete Range of GPON Solutions**

For Hospitality, Commercial and MDU settings

triax.com



# Introduction to TRIAX GPON

In today's fast-paced digital world, high-speed and reliable connectivity is essential for businesses, communities and service providers alike.

TRIAX Gigabit Passive Optical Network (GPON)
Solutions offer a cutting-edge, fibreoptic-based
network infrastructure that delivers ultra-fast,
scalable and cost-effective broadband connectivity.


Designed to meet the growing demands of smart cities, enterprises, telecom operators and residential developments, the TRIAX GPON Solution ensures seamless voice, video and data transmission with minimal latency and maximum efficiency.

By leveraging passive optical technology, TRIAX GPON reduces operational costs, improves energy efficiency and provides a future-proof network for next-generation applications. With high bandwidth, centralised management and robust security, TRIAX GPON is the ideal choice for organisations looking to modernise their networks and enhance the user experience.

Discover how our innovative GPON technology can transform your customers' network infrastructure needs and drive their digital transformation.

#### TRIAX

Your GPON Solution Partner.



#### What is GPON

Gigabit Passive Optical Network (GPON) is a highspeed, fibre-optic broadband technology that delivers data, voice and video services to end-users over a single fibre infrastructure. It is widely used by Internet Service Providers (ISPs) and telecom operators to offer scalable and cost-effective broadband solutions.

GPON is part of the Passive Optical Network (PON) family and is defined by ITU-T recommendations G.984.x.

#### How GPON Works

GPON operates on a point-to-multipoint (P2MP) architecture, where a single optical fibre from the central office (CO) is split among multiple users utilising passive optical splitters. This eliminates the need for active components in the distribution network, reducing maintenance costs and power consumption.

#### Key Components of GPON

- 1. Optical Line Terminal (OLT) Located at the CO, the OLT manages data transmission, allocates bandwidth and ensures smooth communication with end-user devices.
- 2. Optical Network Unit (ONU)/Optical Network Terminal (ONT) Installed at customer premises, ONUs/ONTs receive optical signals from the OLT and convert them into electrical signals for local network use.
- 3. Optical Splitter A passive device that divides the optical signal from the OLT into multiple paths for distribution to multiple ONUs. Split ratios typically range from 1:8 to 1:128.
- 4. Fibre Infrastructure (PON) The physical optical fibres (Passive Optical Network) that connect the OLT, splitters and ONUs.

#### **Technical Specifications of GPON**

GPON utilises Asynchronous Transfer Mode (ATM) and Gigabit Ethernet (GE) for data transmission. It Supports downstream speeds of up to 2.5 Gbps and upstream speeds of 1.25 Gbps, making it suitable for high-bandwidth applications such as 4K video streaming, cloud computing and VoIP.

#### Key Technologies in GPON

- Wavelength Division Multiplexing (WDM): GPON uses WDM to separate upstream and downstream traffic, with downstream operating at 1490 nm and upstream at 1310 nm (data transmission), while a third wavelength at 1550 nm can be used for RF video signals.
- Time Division Multiplexing (TDM) & Time Division Multiple Access (TDMA): GPON shares bandwidth efficiently among multiple users by assigning time slots for data transmission.
- Forward Error Correction (FEC): Ensures data integrity by correcting transmission errors, improving network reliability.

#### Advantages of GPON

- High Bandwidth Efficiency: Supports multiple services (data, voice and video) on the same infrastructure.
- Cost-Effective: Uses passive splitters, reducing maintenance and energy costs.
- Long Reach: Supports fibre lengths of up to 20 km, covering a wide area without signal degradation.
- Scalability: A single OLT can serve multiple users, making GPON ideal for urban and rural deployments.
- Security & Reliability: Encrypted data transmission and low latency ensures secure and stable connections.

#### Free TRIAX GPON Project Design

Collaborate with TRIAX to ensure your next GPON project meets your required specifications. We can accommodate project specific requirements not covered in this brochure.



# TOLT-4422 - Layer 3 GPON OLT - 4 GPON ports

The TOLT-4422 is a 19" rack mount GPON OLT with 4 PON ports that provides flexible and fast FTTx access, suiting scenarios such as sparsely populated or remote areas, industrial parks, commercial buildings and other MDU settings including hospitality.



#### MANAGEMENT FUNCTION

- SNMP, Telnet, CLI, WEB, SSH v2
- Fan Group Control
- Port status monitoring and configuration management
- Online ONT configuration and management
- User management
- Alarm management

#### LAYER 2 SWITCH

- 32K Mac address
- Supports 4096 VLANs
- Supports port VLAN Supports VLAN tag/Un-tag, VLAN
- transparent transmission
- Supports VLAN translation and QinQ
- Supports storm control based on port
- Supports port isolation
- Supports port rate limitation
- Supports 802.1D and 802.1W
- Supports static LACP, Dynamic LACP
- QoS based on port, VID, TOS and MAC address
- Access control list
- IFFF802 x flow control
- Port stability statistic and monitoring

#### **MULTICAST**

- IGMP snooping
- 2048 IP Multicast Groups

# DHCP

- DHCP server, DHCP relay, DHCP snooping
- DHCP option82

#### POWER CONSUMPTION

#### WORKING TEMPERATURE

■ -20°C ~+60°C

# STORAGE TEMPERATURE

■ -40~+70°C

# RELATIVE HUMIDITY

■ 5~95% (non-condensing)

# LAYER 3 ROUTE

- ARP proxy
- 4096 hardware Host Routes, 512 hardware Subnet Routes
- Supports Radius, TACACS+
- Supports IP source guard
- Supports static route, dynamic route RIP v1/v2,RIPng and OSPF v2/v3;

#### IPV6

- Supports NDP;
- Supports IPv6 Ping, IPv6 Telnet, IPv6 routing
- Supports ACL based on source IPv6 address, destination IPv6 address. L4 port, protocol type, etc;
- Supports MLD v1/v2 snooping (Multicast Listener Discovery snooping)

# **GPON FUNCTION**

- T-CONT DBA
  - Gemport traffic
  - Is compliant with ITU-T984.x standard
  - Up to 20KM transmission distance
  - Supports data encryption, multi-cast, port VLAN separation, RSTP, etc
  - Supports ONT auto-discovery/link detection/remote upgrade of software
  - Supports VLAN division and user separation to avoid broadcast storm
  - Supports power-off alarm function, for easy link problem detection
  - Supports broadcasting storm resistance function
  - Supports port isolation between different ports
  - Supports ACL and SNMP to configure data packet filter
  - Specialised design for system breakdown prevention to maintain a stable system
  - Supports RSTP

#### DIMENSION (L\*W\*H)

• 442mm \* 229mm \* 43.6mm

## WEIGHT

- Net weight of single power: 2.95kg
- Gross weight of single power: 4.15kg

#### **FEATURES**

- Compact design, meets various application scenarios:
  - Supports deployment in diverse scenarios including low density areas, remote/sparsely populated areas and industrial parks
  - Supports FTTM and sharing site/rack with wireless base stations
- Small size and lightweight, easier to transport and install:
  - Supports multiple installation modes, e.g, limited room space, basement and small rack or cabinet
- Carrier-class security protection, supports dynamic routing protocol RIP&OSPF, ensures the safe operation of the network:
- Supports uplink redundancy protection including LACP STP, RSTP and MSTP
- Supports RIP & OSPF protocol
- Supports link protection
- Lower TCO:
  - Dramatically saves on investment fees in trunk fibres, pipe engineering and facilities. Effectively reduce CapEx and OpEx

		TOLT - 4422		
ART. Number	308500			
	Product Description  4*GPON  2*RJ45  2*SFP/SFP+		Accessories	Power Configuration
			GPON SFP C+++ MODULE	2*AC
Chassis	Rack	1	U 19Inch Standard Bo	X
	QTY		4	
Uplink Port	RJ45(GE)		2	
	SFP(GE)/SFP+(10GE)	2		
	QTY	4		
GPON Port	Physical Interface	Physical Interface SFP Slots		
	Max splitting ratio	1:128		
Maria waren barta		1*10/100/1000BASE-T out-band port, 1*CONSOLE p		1*CONSOLE port
Management Ports			1*USB2.0	
Backplane Bandwidth (Gbps)			104	
Port Forwarding Rate (Mpps)			47.616	
	Transmission Distance		20KM	
	GPON port speed	Upstream 1.244Gbps, Downstream 2.488Gbps		
DOM D 10 'C 1'	Wavelength	TX 1490nm, RX 1310nm		m
PON Port Specification	Connector	SC/UPC		
	Fibre Type		9/125µm SMF	
	Supported PON module level	Cl	lass B+, C, C+, C++, C+	++
Power Supply	AC	<del> </del>	nge: 100~240V, Rated	
Management Mode	EMS, WEB, SNMP, Telnet, CLI		CLI	



# TOLT-8422 - Layer 3 GPON OLT - 8 GPON ports

The TOLT-8422 is a 19" rack mount GPON OLT with 8 PON ports that provides flexible and fast FTTx access, suiting scenarios such as sparsely populated or remote areas, industrial parks, commercial buildings and other MDU settings including hospitality.



#### MANAGEMENT FUNCTION

- SNMP, Telnet, CLI, WEB, SSH v2
- Fan Group Control
- Port status monitoring and configuration management
- Online ONT configuration and management
- User management
- Alarm management

#### LAYER 2 SWITCH

- 32K Mac address
- Supports 4096 VLANs
- Supports port VLAN
- Supports VLAN tag/Un-tag, VLAN transparent transmission
- Supports VLAN translation and QinQ Supports storm control based on port
- Supports port isolation
- Supports port rate limitation Supports 802.1D and 802.1W
- Supports static LACP, Dynamic LACP
- QoS based on port, VID, TOS and MAC address
- Access control list
- IEEE802.x flow control
- Port stability statistic and monitoring

### **MULTICAST**

- IGMP snooping
- 2048 IP Multicast Groups

#### DHCP

- DHCP server, DHCP relay, DHCP snooping
- DHCP option82

#### POWER CONSUMPTION

**45W** 

#### WORKING TEMPERATURE

■ -20°C ~+60°C

#### STORAGE TEMPERATURE

■ -40~+70°C

# RELATIVE HUMIDITY

■ 5~95% (non-condensing)

#### LAYER 3 ROUTE

- ARP proxy
- 4096 hardware Host Routes, 512 hardware Subnet Routes
- Supports Radius, TACACS+
- Supports IP source guard
- Supports static route, dynamic route RIP v1/v2,RIPng and OSPF v2/v3

# IPV6

- Supports NDP;
- Supports IPv6 Ping, IPv6 Telnet, IPv6
- Supports ACL based on source IPv6 address, destination IPv6 address, L4 port, protocol type, etc
- Supports MLD v1/v2 snooping (Multicast Listener Discovery snooping)

## **GPON FUNCTION**

- T-CONT DBA
- Gemport traffic
- Is compliant with ITU-T984.x standard
- Up to 20KM transmission distance
- · Supports data encryption, multi-cast, port VLAN separation, RSTP, etc
- Supports ONT auto-discovery/link detection/remote upgrade of software
- Supports VLAN division and user
- separation to avoid broadcast storm
- Supports power-off alarm function, for easy link problem detection
- Supports broadcasting storm resistance function
- Supports port isolation between different ports
- Supports ACL and SNMP to configure data packet filter
- Specialised design for system breakdown
- prevention to maintain a stable system Supports RSTP

#### DIMENSION (L\*W\*H)

• 442mm \* 319mm \* 43.6mm

#### WEIGHT

- Net weight of single power: 4.05kg
- Gross weight of single power: 5.65kg

# **FEATURES**

- Compact design, meets various application scenarios:
  - Supports the deployment in diverse scenarios including low density areas, remote/sparsely populated areas and industrial parks
  - Supports FTTM and sharing site/rack with wireless base stations
- Small size and lightweight, easier to transport and install:
  - Supports multiple installation modes, e.g, limited room space, basement and small rack or cabinet
- Carrier-class security protection, supports dynamic routing protocol RIP & OSPF, ensures the safe operation of
  - Supports uplink redundancy protection including LACP, STP, RSTP and MSTP
  - Supports RIP & OSPF protocol
  - Supports link protection
- Lower TCO:
  - Dramatically saves on investment fees in trunk fibres, pipe engineering, and facilities. Effectively reduce CapEx and OpEx

		TOLT - 8422			
ART. Number		308501	1	'	
	Product Description	on	Accessories	Power Configuration	
	8*GPON 4*RJ45 2*SF 2*SFP+		GPON SFP C+++ MODULE	2*AC	
Chassis	Rack		1U 19Inch Standard B	OX	
	QTY		8		
Uplink Port	RJ45(GE)		4		
	SFP(GE)/SFP+(10GE)		2		
	QTY		8		
GPON Port	Physical Interface		SFP Slots		
	Max splitting ratio		1:128		
Managara Danta		1*10/100/1000E	BASE-T out-band port	, 1*CONSOLE port,	
Management Ports			1*USB2.0		
Backplane Bandwidth (Gbps)			104		
Port Forwarding Rate (Mpps)			68.448		
	Transmission Distance		20KM		
	GPON port speed	Upstream 1	.244Gbps, Downstrea	m 2.488Gbps	
DON Don't On a life ation	Wavelength	-	TX 1490nm, RX 1310r	nm	
PON Port Specification	Connector		SC/UPC		
	Fibre Type		9/125µm SMF		
	Supported PON module level	Class B+, C, C+, C++, C+++		+++	
Power Supply	AC	Working Voltage Ra	nge: 100~240V, Rate	d Voltage: 110V/220V	
Management Mode		EN	1S, WEB, SNMP, Telnet	t, CLI	



# TOLT-842X 8-Port 10G Combo PON/GPON OLT

The TOLT-842X is an innovative 10G GPON OLT product with 8 PON ports with XG (S) - PON & GPON Combo compatibility and supports single GPON mode, giving customers more networking possibilities and the flexibility to choose the appropriate bandwidth access mode according to current applications and future business needs. In the early stage of construction, customers can choose to consider reducing investment costs and switch any of the 8 PON to single GPON mode and then switch to XG(S)-PON&GPON Combo

mode according to future requirements. They can also choose the smooth upgrade from GPON to XG(S)-PON, and switch to XG(S)-PON & GPON Combo mode in the early stage, ensuring the stability of the original functionality during any upgrades. TOLT-842X provides 1\*GE (RJ45) + 4\*25GE (SFP28) + 2\*100GE (QSFP28) uplink ports to achieve full-speed data forwarding and meet the needs of high-bandwidth, high-speed data transmission and large-scale deployment.



#### MANAGEMENT FUNCTION

- SNMP, Telnet, CLI, WEB, SSH v2
- Fan Group Control
- Port Status monitoring and configuration management
- Online ONT configuration and management
- User management
- Alarm management

#### LAYER 2 SWITCH

- 32K Mac address
- Supports 4096 VLANs
- Supports port VLAN
- Supports VLAN tag/Un-tag, VLAN transparent transmission
- Supports VLAN translation and QinQSupports storm control based on port
- Supports port isolation
- Supports port rate limitation
- Supports 802.1D and 802.1W
- Supports static LACP, Dynamic LACP
- QoS based on port, VID, TOS and MAC address
- Access control list
- IEEE802.x flow control
- Port stability statistic and monitoring

#### **MULTICAST**

- IGMP snooping
- 2048 IP Multicast Groups

#### DHCP

- DHCP server, DHCP relay, DHCP snooping
- DHCP option82

#### LAYER 3 ROUTE

- ARP proxy
- 4096 hardware Host Routes,
   512 hardware Subnet Routes
- Supports Radius, TACACS+
- Supports IP source guard
- Supports static route, dynamic route RIP v1/v2,RIPng and OSPF v2/v3

## IPV6

- Supports NDP
- Supports IPv6 Ping, IPv6 Telnet, IPv6 routing
- Supports ACL based on source IPv6 address, destination IPv6 address, L4 port, protocol type, etc
- Supports MLD v1/v2 snooping

#### PON FUNCTION

- T-CONT DBA
- X-Gem traffic
- Is compliant with ITU-T G.9807 (XGS-PON), ITU-T G.987(XG-PON) and ITU-T 984.x
- Up to 20KM transmission Distance
- Supports data encryption, multi-cast, port VLAN, separation, RSTP, etc
- Supports ONT auto-discovery/link detection/remote upgrade of software
- Supports VLAN division and user separation to avoid broadcast storm

- Supports power-off alarm function, for easy link problem detection
- Supports broadcasting storm resistance function
- Supports port isolation between different ports
- Supports ACL and SNMP to configure data packet filter
- Specialised design for system breakdown prevention to maintain a stable system
- Supports RSTP, IGMP Proxy

# DIMENSION (L\*W\*H)

• 442mm\*330mm\*43.6mm

## WEIGHT

• Net weight: 4.8 KG

#### POWER CONSUMPTION

■ 150W

#### WORKING ENVIRONMENT

- Working Temperature: -20°C ~+60°C
- Working Humidity: 5%~95% (non- condensing)

#### STORAGE ENVIRONMENT

- Storage Temperature: -40 ~ +70°C
- Storage Humidity: 5%~95% (non- condensing)

#### **FEATURES**

- High Performance Chipset
- 100Gbps QSFP28 High-Speed Uplink
- Supports XGS-PON/XG-PON/GPON triple mode for Flexible Networking

ARTN		TOLT - 842X		
ART. Number	308502			T 0 .
	Product Description		Accessories	Power Configuration
	8*XG(S)-PON/GPON 1*GE(RJ45) 4*25GE(SFP28) 2*100GE(QSFP28)		Class C++++ module (Single GPON mode)	2*AC POWER
Chassis	Dools		1U 19Inch Standard Bo	
Chassis	Rack			)X
-	QTY		8	
	RJ45(GE)		1	
Uplink Port	SFP28(25GE)		4	
оринкт отс	QSFP28(25GE/50GE/100GE)		2	
	QTY		8	
	Physical Interface		SFP+ Slots	
	Connector Type	XG(S)-P	ON&GPON Combo mod	de: N2_C+
XG(S)-PON/GPON port	Connector Type	Single GPON mode: Class B+/C/C+/C++/C+++		
	Optical Splitting Ratio	1:256(Maximum), 1:128(Recommended)		nmended)
		1*10/100/1000BASE-T out-band port, 1*CONSOLE		1*CONSOLE port,
Management Ports		1*USB3.0,		
		1*Type-C USB console, 1*Micro SD port		o SD port
Backplane Bandwidth (Gbps)			1960	
Port Forwarding Rate (Mpps)			566.928	
	Transmission Distance	20KM		
		GPON: Upstrea	am1.244Gbps, Downstr	ream 2.488Gbps
	XG(S)-PON Port Speed	XG-PON: Upstream 2.488Gbps, Downstream 9.953Gbps		tream 9.953Gbps
XG(S)-PON&GPON Combo Port		XGS-PON: Upstream 9.953Gbps, Downstream 9.953Gbps		stream 9.953Gbps
Specification	Wavelength	GPON: Upstr	ream 1310nm, Downsti	ream 1490nm
		XG(S)-PON: Up	stream: 1270nm Down	stream: 1577nm
	Supported PON ports	PON 1~8 (8 PON ports are in XG(S)-PON&GPON Combo by default)		GPON Combo mode
	Transmission Distance		20KM	
	GPON Port Speed	Upstream: 1.244Gbps, Downstream: 2.488Gbps		n: 2.488Gbps
GPON Port specification	Wavelength	· · · · · · · · · · · · · · · · · · ·	n: 1310nm, Downstrear	
_	Supported PON ports	PON 1~8 (Each PON port can be manually hot switched GPON mode)		ally hot switched to
	Power Lightning Protection		6KV	
Lightning Protection	Interface Lightning Protection		4KV	
Power Supply	AC	Working Voltage Ra	ange: 100~240V, Rated	Voltage: 110V/220V
Number of Fans		3 3	4	
Management Mode	CLI (Console/Telnet/SSH) / WEB		/ WEB	
iviariayerrierit ivioue		CLI (COHSOIE/ TEILIEL/ 33F) / WEB		




# TOFA-422W - 4 Port 1550nm High Power PON EYDFA

1550nm fibre amplifier combines low-noise EDFA and high-power EYDFA.

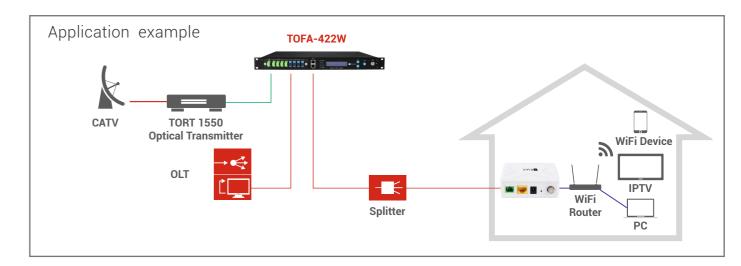
The total output optical power can reach 37dBm, optical power of 1550nm per output port is not less than 19dBm/22dBm (optical power level selectable), replacing multiple EDFA units. Each output port has

built in CWDM to multiplex CATV signal and OLT PON Data flow, ideal for FTTH applications. The TOFA-422W offers excellent performance and reliability and supports network management and power redundancy.



# **FEATURES**

- TOFA-422W adopts a high-quality pump laser and double cladding active fibre
- Each output port has built in CWDM
- Compatible with any FTTx PON: EPON, GPON, 10GPON
- Perfect APC, ACC and ATC optical circuit design ensures low noise, high output and high reliability of the device in the whole operating band (1545 ~ 1565nm)
- Automatic protection of low input or no input. When the optical power at input is lower than the set value, the laser will automatically shut down to protect the operating safety of the device
- Output adjustable, adjustment range from 0~-4dBm
- CATV/PON dual fibre inputs
- Fast switching time of optical switch with low loss (automatic and manual)
- Built-in dual power supply, automatically switched and hot plug supported
- The operating parameters of the TOFA-422W are controlled by a microprocessor, and the LCD status display on the front panel has many functions such as laser status monitoring, parameter display, fault alarm, network management. Once the operating parameters of the laser deviate from the range set in the software by the user, the system will issue an alarm
- Standard RJ45 interface is provided, supporting SNMP and WEB remote network management



			TOFA - 422W		
ART. Number			308550		
EAN Number	5061038085334				
EAN Number		Duadinat Dagarintian		Outrout Danier	Danier Canfinination
Ordering Information		Product Description  4*SC/APC (Output)  4*SC/UPC( PON Input)  1*SC/APC (CATV Input)	it)	Output Power  4*22dBm	Power Configuration 2*AC
Items	Unit	Min.	Тур.	Max.	Remarks
			Optical		
CATV Operating Wavelength	nm	1545		1565	
OLT PON Pass Wavelength	nm			310/1490 :1270/1577	,
Optical Input Range	dBm	-3		10	1dBm interval
Output Power	dBm			37	
No. of OLT PON Ports	No.			4	SC/UPC
No. of COM Ports	No.			4	SC/APC
CATV Pass Loss	dB			0.8	
OLT Pass Loss	dB			0.8	0.1dB each step
Output Adjustment Range	dB	-4		0	
Output Ports Uniformity	dB			0.7	
Output Power Stability	dB			0.3	
Isolation between CATV and OLT	dB	40			
Switching Time of Optical Switch	ms			8	
Insertion Loss of Optical Switch	dB			0.8	
Noise Figure	dB			6	Pin: 0dBm
PDL	dB			0.3	
PDG	dB			0.4	
PMD	ps			0.3	
Remnant Pump Power	dBm			-30	
Optical Return Loss	dB	45			
Fibre Connector			SC/APC		
Network Management Interface			SNMP, WEB SUPPOF	 T	
Power Supply	V	90		265	AC
Power Consumption	W	30		70	Dual power supply
1 ever concumption	**		General	10	Buai power ouppry
Operating Temp	°C	-5		65	
Storage Temp	°C	-40		85	
Operating Relative Humidity	%	5		95	
Dimension W x L x H	mm		483×44	1 30	
Weight	Kg		5.5		




# **TOFA-822W 8 Port 1550nm High Power PON EYDFA**

1550nm fibre amplifier combines low-noise EDFA and high-power EYDFA.

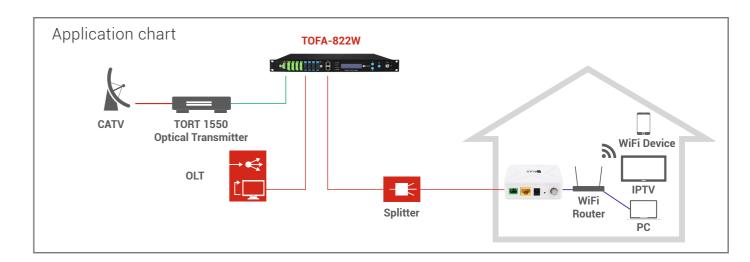
The total output optical power can reach 37dbm, optical power of 1550nm per output port not less than 19dBm/22dBm (optical power level selectable), replacing multiple EDFA units. Each output port has

built in CWDM to multiplex CATV signal and OLT PON Data flow, ideal for FTTH applications. The TOFA-822W offers excellent performance and reliability and supports network management and power redundancy.



# **FEATURES**

- TOFA-822W adopts a high-quality pump laser and double cladding active fibre
- Each output port has built in CWDM
- Compatible with any FTTx PON: EPON, GPON, 10GPON
- Perfect APC, ACC and ATC optical circuit design ensures low noise, high output and high reliability of the device in the whole operating band (1545 ~ 1565nm)
- Automatic protection of low input or no input. When the optical power at input is lower than the set value, the laser will automatically shut down to protect the operating safety of the device
- Output adjustable, adjustment range from 0~-4dBm
- CATV/PON dual fibre inputs
- Fast switching time of optical switch with low loss (automatic and manual)
- Built-in dual power supply, automatically switched and hot plug supported
- The operating parameters of the TOFA-822W are controlled by a microprocessor, and the LCD status display on the front panel has many functions such as laser status monitoring, parameter display, fault alarm, network management. Once the operating parameters of the laser deviate from the range set in the software by the user, the system will issue an alarm
- Standard RJ45 interface is provided, supporting SNMP and WEB remote network management



			TOFA - 822W		
ART. Number	308551			_	
EAN Number			5061038085341		
EAN Number		Product Description		Output Power	Power Configuratio
		8*SC/APC (Outpu 8*SC/UPC(PON Inp 1*SC/APC (CATV Inp	t) ut)	8*22dBm	2*AC
Items	Unit	Min.	Тур.	Max.	Remarks
			Optical		
CATV Operating Wavelength	nm	1545		1565	
OLT PON Pass Wavelength	nm			1310/1490 I:1270/1577	
Optical Input Range	dBm	-8		+10	1dBm interval
Output Power	dBm			37	
No. of OLT PON Ports	No.			8	SC/UPC
No. of COM Ports	No.			8	SC/APC
CATV Pass Loss	dB			0.8	
OLT Pass Loss	dB	-4		0.8	0.1dB each step
Output Adjustment Range	dB			0	
Output Ports Uniformity	dB			0.7	
Output Power Stability	dB			0.3	
Isolation between CATV and OLT	dB	40			
Switching Time of Optical Switch	ms			8	
Insertion Loss of Optical Switch	dB			0.8	
Noise Figure	dB			6	Pin: 0dBm
PDL	dB			0.3	
PDG	dB			0.4	
PMD	ps			0.3	
Remnant Pump Power	dBm			-30	
Optical Return Loss	dB	45			
Fibre Connector			SC/APC		
Network Management Interface			SNMP, WEB SUPPOR	RT	
Power Supply	V	90		265	AC
Power Consumption	W			70	Dual power supply
			General		
Operating Temp	°C	-5		65	
Storage Temp	°C	-40		85	
Operating Relative Humidity	%	5		95	
Dimension W x L x H	mm	370	×483×44		
Weight	Kg		5.5		



# **TOLT-SFP GPON Class C+++ SFP OLT Transceiver**



# **FEATURES**

- SFP with SC/PC Connector Transceiver
- 1490 nm DFB Tx with isolator
- 1310 nm APD Rx
- Digital diagnostics SFF-8472 Compliant
- 2488 Mbps continuous mode Transmission
- 1244 Mbps Burst mode receiver Data Rate
- RX Fast Burst Mode Detection
- Provide fast RSSI function
- Operation case temperature: 0~70°C
- Class D+ link budget
- Complies with ITU-T G984.2 Amendment 1
- Complies with RoHS directive (2002/95/EC)

	TOLT - SFP
ART. Number	308600
Product Description	SFP GPON OLT / Tx1490 / Rx1310 / 20km / Tx2.5G / Rx1.25G / G984.2 Class D+ / 0~70°C / SC receptacle / Po>8dBm

# **TOLT-SFP+ XGS-PON/GPON Combo OLT Optical Transceiver**



# **FEATURES**

- Compliant with ITU-T G.9807.1, ITU-T G.987.2 and G.984.2 application
- XGS-PON 1577nm 9.953G continuous-mode transmitter with EML laser, 1270nm 9.953G&2.488G burst-mode receiver with APD-TIA (with RESET), with GPON 1490nm 2.488G continuous-mode transmitter with DFB laser, 1310nm 1.244G burst-mode receiver with APD-TIA (with RESET)
- 2-wire interface for integrated digital diagnostic monitoring
- Digital receiving signal strength indication (RSSI)
- SFP+ MSA package with SC/UPC receptacle optical interface
- +3.3V power supply
- Operating case temperature 0~70°C
- RoHS compliance

	TOLT - SFP+
ART. Number	308601
Product Description	GPON-XGSPON Combo OLT, compatible with GPON OLT C+ and XGS-PON OLT N2, TX 1490nm 2.488Gbps, Burst RX 1310nm 1.244Gbps, TX 1577nm 9.95Gbps, Burst RX 1270nm 9.95Gbps, SFP+ form-factor, BIDI SC/UPC Receptacle, 0~70°C

Parameter	Unit	Min.	Typical	Max.
Storage Temperature	°C	-40		85
Operating Case Temperature	°C	0		70
Storage Humidity	%	5		90
Operating Relative Humidity	%	5		85
Power Supply Voltage	V	3.135	3.3	3.465
Power Supply Consumption	W			3
Bit Rate for Tx 1577nm	Gbps	9.953		
Bit Rate for Rx 1270nm	Gbps	2.488	9.953	
Bit Rate for Tx 1490nm	Gbps	2.488		
Bit Rate for Rx 1310nm	Gbps	1.244		



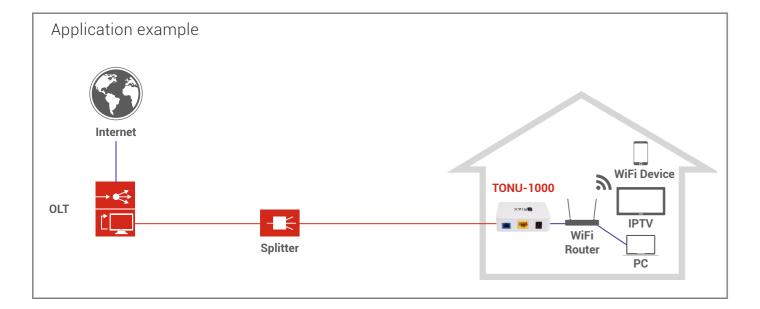
# TONU-1000 GE ONU

TONU-1000 (XPON 1GE ONU) is specially designed to meet the needs of telecom operators for FTTO (office), FTTD (desktop), FTTH (home), SOHO broadband access, video surveillance, etc. The ONU is based on high-performance chip technology solutions and supports Layer 2 / Layer 3 functions, providing data services for carrier-grade FTTH applications.

The ONU has high reliability and can be applied to a wide temperature environment; and has a powerful firewall function, which is easy to manage and maintain. It provides a QoS guarantee for different services. The ONU complies with international technical standards such as IEEE802.3ah and ITU-T G.984.







# **FEATURES**

- XPON Dual Mode can automatically access EPON/GPON
- Rogue ONU detection compliant
- Powerful Firewall
- Wide Working Temperature: -25°C~+55°C

		-1000	
ART. Number	308	3700	
	Product Description	Accessories	
	1*GE	AC-DC power adapter, DC12V/0.5	
	Inter	face	
PON		(20+ & GPON Class B+)	
		SC/UPC connector	
		wer: 0~+4dBm ity: -27dBm	
		Rm (EPON) or - 8dBm (GPON)	
		avelength: TX 1310nm, RX1490nm	
LAN	1*GE, Auto-negotiat	ion, RJ45 connector	
	Function	on data	
XPON mode	Dual mode, Auto-acce	ss to EPON/GPON OLT	
Uplink mode	Bridging and	Routing Mode	
Abnormal protection		, Hardware Dying Gasp	
Firewall		ed on ACL/MAC/URL	
		features	
		discover & register	
		MAC/LOID/MAC + LOID	
Basic		ple Churning BA bandwidth	
		guration, and auto firmware upgrade	
		LOID+Psw authentication	
Alarm	Supports Dying Gasp, Port Lo	oop Detect, Ethernet Port LOS	
		t rate limiting	
LAN		op detection	
		Supports Flow control Supports Storm control	
		AN tag mode	
		ransparent mode	
WLAN		k mode (max 8 vlans)	
		nslation mode (≤8 vlans)	
Multicast	Supports IGMP	v1/v2/Snooping	
Multicast	Max Multicast vlan 8, N	Max Multicast Group 64	
QoS		SP and WRR, 802.1P	
		IPv4/IPv6	
L3		/PPPOE/Static IP Static route	
		rts NAT	
		DAM 2.0 and 2.1	
		IT984.x OMCI	
Management		ts WEB	
		STELNET	
		orts CLI	
		trical	
Power adapter		C-DC power adaptor, ≤4W	
Indicators		/ACT, REG	
		neral	
Operating condition		ature: -10 ~ +55°C · 95% (non-condensing)	
		ture: -40 ~ +70°C	
Storage condition		10 c 140 c 170 c 195% (non-condensing)	
Packaging size			
(L x W x H) / Net weight	82x82x25m	nm / 0.85Kg	



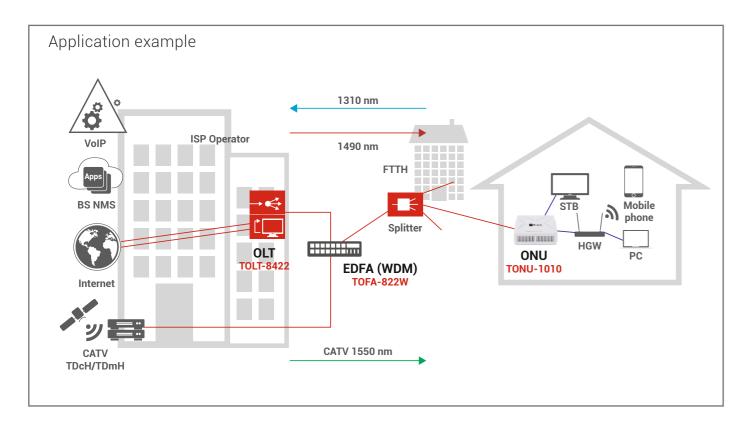
# TONU-1010 GE ONU + CATV

With the added feature of a CTAV Output the TONU-1010 (XPON 1GE ONU) is specially designed to meet the needs of telecom operators for FTTO (office), FTTD (desktop), FTTH (home), SOHO broadband access, video surveillance, etc. The ONU is based on high-performance chip technology solutions and supports Layer 2/Layer 3 functions, providing data services for carrier-grade FTTH applications.

The ONU has high reliability and can be applied to a wide temperature environment and has a powerful firewall function, which is easy to manage and maintain. It can provide QoS guarantee for different services. The ONU complies with international technical standards such as IEEE802.3ah and ITU-T G.984.







# **FEATURES**

- XPON Dual Mode, can automatically access EPON/GPON
- Routing & Bridging Mode
- High Performance Solution
- Remote Control CATV (with AGC) on/off

ART. Number	TONU-1010 308701		
ART. Number	Product Description	Accessories	
	1*GE + CATV (AGC)	AC-DC power adapter, DC12V/0.5A	
	Interface		
PON	1 XPON port (EPON PX20+ & GPON Class B+) SC single mode, SC/UPC connector TX optical power: 0~+4dBm RX sensitivity: -27dBm Overload optical power: -3dBm (EPON) or -8dBm (GPON) Transmission distance: 20KM, Wavelength: TX 1310nm, RX1490nm, CATV 1550nm		
LAN	1*GE, Auto-negotiation, R.	J45 connector	
CATV	RF Optical power: +2~-18dBm Optical receiving wavelength: 1550±10nm RF frequency range: 47~1000MHz RF output impedance: 75Ω RF output level: ≥ 70dBuV(0~-15dBm) AGC range: 0~-15dBm MER: ≥32dB (-14dBm optical input)		
2011	Function da		
PON mode	XPON Dual Mo		
Uplink mode	Bridging and Routin Will connect with most ma		
CATV	Supports CATV Remote r	management	
Standard	Supports CTC OAM 2 Supports ITUT984.		
Layer 2	802.1D&802.1ad b 802.1p CoS 802.1Q VLAN		
Layer 3	IPv4 DHCP Client/Se PPPoE, NAT, DMZ,		
Multicast	IGMP v2/v3, IGMP s	snooping	
Security and Firewall	Prevent Rogue ( DDOS, Filtering Based on A		
M&O	Supports EMS\WEB\Telnet\CLI and unified ne		
	Electrical		
Power adapter	DC 12V, 0.5A, external AC-DC p		
Indicators	SYS, LINK/ACT,		
Interfaces	1GE + CATV		
Operating condition	Operating temperature: Operating humidity: $5 \sim 95\%$ (		
Storage condition	Storage temperature: - Storage humidity: 5~ 95% (n		
Packaging size (L x W x H) / Net weight	100 x 92 x 30mm / 0.140Kg		



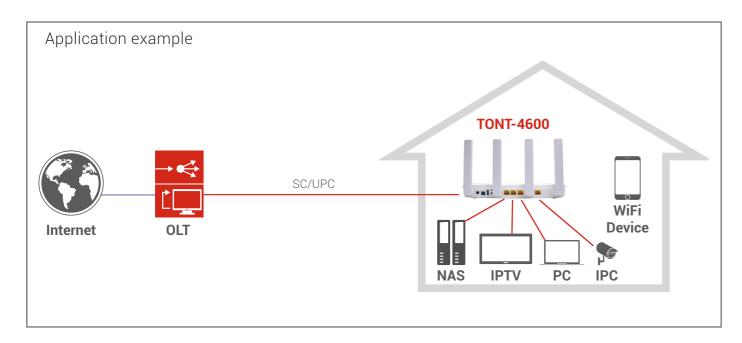
# TONT-4600 1XPON + 4LAN + 1USB3.0 + Wi-Fi6 ONT

TONT-4600 (1\*2.5GbE, 3\*GE, Wi-Fi6, XPON, HGU ONT) is a broadband access device specially designed to meet the needs of fixed network operators for FTTH. The ONT is based on high-performance chip solutions, supports XPON dual-mode technology (EPON and GPON), and supports IEEE802.11b/g/n/ac/ax Wi-Fi 6 technology and other Layer 2/Layer 3 functions, providing data service for carrier-grade FTTH applications.

In addition, the ONT also supports the OAM/OMCI protocol and various services of the ONT can be configured and managed on the TRIAX TOLT.

The ONT has high reliability, is easy to manage and maintain and has QoS guarantees for various services. It conforms to a series of international technical standards such as IEEE802.3ah and ITU-T G.984





# **FEATURES**

- XPON + Wi-Fi6 + Gig+ performance
- Next-Gen Gigabit Wi-Fi6 2.4GHz & 5GHz Dual Band
- IPv4/IPv6 Dual Stack
- USB3.0 Interface for Shared Storage/Printer



	TONT-4600			
ART. Number	308702			
	Product Description	Accessories		
	1*XPON + 1*2.5GbE + 3*GE + WiFi6	AC-DC power adapter, DC12V/0.5		
	Interface	<b>:</b>		
PON	1XPON port (EPON PX20+ an SC single mode, SC/UP TX optical power: 0 RX sensitivity: -2 Overload optical power: -3dBm(EF Transmission distan Wavelength: TX 1310nn	PC connector 12+4dBm 127dBm 12PON) or - 8dBm(GPON) 13ce: 20KM		
User interface	1 x 2.5GbE + 3 x GE  Auto-negotiation  RJ45 ports			
Antenna	4 ×5dBi external ar	ntennas		
USB	1× USB 3.0 for shared st	orage/printer		
	Function da	ata		
O&M	WEB/TELNET/OAM/O Supports private OAM/OMCI protocol and Unifie			
Internet connection	Supports Routing	J Mode		
Multicast	IGMP v1/v2/v3, IGMF MLD v1/v2 snoo	1 3		
Wi-Fi	Wi-Fi 6: 802.11a/n/ac/ax 5GHz & 802.11g/b/n/ax 2.4GHz Wi-Fi Encryption: WEP-64/WEP-128/ WPA/WPA2/WPA3 Supports OFDMA, MU-MIMO, Dynamic QoS, 1024-QAM Smart Connect for one Wi-Fi name - One SSID for 2.4GHz and 5GHz dual band			
L2	802.1D&802.1ad bridge, 802.1	o CoS, 802.1Q VLAN		
L3	IPv4/IPv6, DHCP Client/Server,PF	PPoE, NAT, DMZ, DDNS		
Firewall	Anti-DDOS, Filtering Based o	on ACL/MAC/URL		
	Electrica			
Power adapter	DC 12V, 1.5A, external AC-DC p	•		
Indicators	PWR, PON, LOS, WAN, WiFi, E			
Interfaces	1*XPON + 1*2.5GbE + 3	3*GE + WiFi6		
	General			
Operating condition	Operating temperature: -10 ~ +55°C			
operating condition	Operating humidity: 5 ~ 95%			
Storage condition	Storage temperature: -40 ~ +70°C			
	Storage humidity: 5~ 95% (r	non-condensing)		
Packaging size (L x W x H) / Net weight	250 x 145 x 36mm / 0.34Kg			



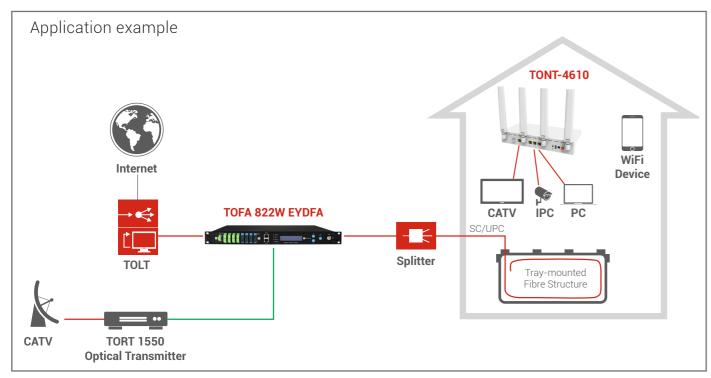
# TONT-4610 1XPON + 4LAN + 1USB3.0 + CATV + Wi-Fi6 HGU ONT

TONT-4610 (4GE+CATV+WiFi6 XPON HGU ONT) is a broadband access device designed to meet the demands of fixed network operators for FTTH and triple-play services. This ONT is based on a high performance chip solution, supporting XPON dualmode technology (EPON and GPON). With Wi-Fi speeds of up to 3000Mbps, it also supports IEEE 802.11b/g/n/ac/ax Wi-Fi 6 technology and other Layer 2/Layer 3 features, providing data services for carrier-grade FTTH applications.

In addition, this ONT supports OAM/OMCI protocols, allowing configuration and management of various services on the TRIAX TOLT, making it easy to manage and maintain, and ensuring QoS for various services. It complies with international technical standards such as IEEE802.3ah and ITU-T G.984.

With a bottom disc fibre structure design to tidy fibre cable, it can be placed on a desktop or wall-mounted, adapting effortlessly to various locations.





# **FEATURES**

- High Performance Solution
- Next-Gen Gigabit Wi-Fi6 2.4GHz & 5GHz Dual Band Speed up to 3Gbps
- Tray-mounted Fiber Structure



	TONT-4610				
ART. Number	308703				
	Product Description	Accessories			
	1*XPON + 4*GE + 1USB3.0 + CATV + Wi-Fi6	AC-DC power adapter, DC12V/0.5A			
	Interface				
	1XPON port (EPON PX20+ and	GPON Class B+)			
	SC single mode, SC/UPC				
	TX optical power: 0~-				
PON	RX sensitivity: -270				
	Overload optical power: -3dBm(EPO	, ,			
	Transmission distance				
	Wavelength: TX 1310nm, I				
User interface	4 x GE, Auto-negotiation,				
Antenna	2.4GHz 2T2R, 5GHz				
	Optical receiving wavelength: 1550±10nm, op				
	Optical reflection loss:				
	RF frequency range: 47~1000MHz, RF				
	RF output level and AG ≥81±2dBuv@+1~-10				
CATV	≥79±2dBuv@ 0~-11				
O/ (1 V	≥77±2dBuv@-1~-12				
	≥75±2dBuv@-2~-13				
	≥73±2dBuv@-3~-14				
	≥71±2dBuv@-4~-15dBm				
	MER: ≥ 32dB (-14dBm optical input)				
	Function dat	a			
0&M	WEB/TELNET/OAM/OM				
-	Supports private OAM/OMCI protocol and L				
Internet connection	Supports Routing N				
Multicast	IGMP v1/v2/v3, IGMP snooping, N				
	Wi-Fi 6: 802.11a/n/ac/ax 5GHz, 2.4GHz - 2.4				
, , , , , , , , , , , , , , , , , , ,	4*External antenna, 1*Internal antenna, rate				
Wi-Fi	Wi-Fi Encryption: WPA/W				
	Supports OFDMA, MU-MIMO, Dyna Smart Connect for one Wi-Fi name - One SSID				
L2	802.1 p CoS, 802.1Q				
L3					
Firewall	IPv4/IPv6, DHCP Client/Server, PPPoE, NAT, DMZ, DDNS				
FIIEWAII	Anti DDOC Filtoring Doord on				
	Anti-DDOS, Filtering Based on				
	Electrical	ACL/MAC/URL			
Power adapter	Electrical DC 12V, 1.5A, external AC-DC pov	ACL/MAC/URL wer adaptor, ≤18W			
Power adapter Indicators	Electrical DC 12V, 1.5A, external AC-DC pov PWR, PON, LOS, WAN, LAN1~4, 2.4G,	ACL/MAC/URL ver adaptor, ≤18W 5.0G, WPS, USB, CATV			
Power adapter	Electrical  DC 12V, 1.5A, external AC-DC pov  PWR, PON, LOS, WAN, LAN1~4, 2.4G,  1*XPON + 4*GE + 1*USB3.0 +	ACL/MAC/URL ver adaptor, ≤18W 5.0G, WPS, USB, CATV			
Power adapter Indicators	Electrical DC 12V, 1.5A, external AC-DC pov PWR, PON, LOS, WAN, LAN1~4, 2.4G,	ACL/MAC/URL ver adaptor, ≤18W 5.0G, WPS, USB, CATV			
Power adapter Indicators Interfaces	Electrical  DC 12V, 1.5A, external AC-DC powers  PWR, PON, LOS, WAN, LAN1~4, 2.4G,  1*XPON + 4*GE + 1*USB3.0 +  General  Operating temperature: -1	ACL/MAC/URL  wer adaptor, ≤18W  5.0G, WPS, USB, CATV  CATV + Wi-Fi6  0 ~ +55°C			
Power adapter Indicators	Electrical  DC 12V, 1.5A, external AC-DC pov  PWR, PON, LOS, WAN, LAN1~4, 2.4G,  1*XPON + 4*GE + 1*USB3.0 +  General	ACL/MAC/URL  wer adaptor, ≤18W  5.0G, WPS, USB, CATV  CATV + Wi-Fi6  0 ~ +55°C			
Power adapter Indicators Interfaces  Operating condition	Electrical  DC 12V, 1.5A, external AC-DC powers  PWR, PON, LOS, WAN, LAN1~4, 2.4G,  1*XPON + 4*GE + 1*USB3.0 +  General  Operating temperature: -1	ACL/MAC/URL  wer adaptor, ≤18W  5.0G, WPS, USB, CATV  CATV + Wi-Fi6  0 ~ +55°C  on-condensing)			
Power adapter Indicators Interfaces	Electrical  DC 12V, 1.5A, external AC-DC pown PWR, PON, LOS, WAN, LAN1~4, 2.4G, 1*XPON + 4*GE + 1*USB3.0 + General  Operating temperature: -1 Operating humidity: 5 ~ 95% (n	ACL/MAC/URL  wer adaptor, ≤18W  5.0G, WPS, USB, CATV  CATV + Wi-Fi6  0 ~ +55°C  on-condensing) 0 ~ +70°C			
Power adapter Indicators Interfaces  Operating condition	Electrical  DC 12V, 1.5A, external AC-DC pown PWR, PON, LOS, WAN, LAN1~4, 2.4G,  1*XPON + 4*GE + 1*USB3.0 +  General  Operating temperature: -1  Operating humidity: 5 ~ 95% (no	ACL/MAC/URL  wer adaptor, ≤18W  5.0G, WPS, USB, CATV  CATV + Wi-Fi6  0 ~ +55°C  on-condensing) 0 ~ +70°C  n-condensing)			





**Explore TRIAX** 

triax.com

TRIAX is a global supplier of reliable, innovative products and solutions for the reception and distribution of video, audio and data signals.

Our Products are used in homes, businesses and operator networks by broadcasters, satellite, cable and telecom operators.

Our Solutions combine our hardware and software expertise to deliver value to hospitality and related markets, through a partner network of system integrators, large installers and operators.

TRIAX headquarters are based in Wales, UK, subsidiary office in Dubai, UAE and R&D in Denmark.

The company operates through a dedicated partner network of global distributors.

Copyright © 2025 TRIAX. All rights reserved. The TRIAX Logo and TRIAX, TRIAX Multimedia are registered trademarks or trademarks of the TRIAX Company or its affiliates.

All specifications in this brochure are subject to change without further notice.

